







Thirsty Thursday

December 12, 2019

Mike Burk

North America Technical Representative Sparklike Mike.Burk@sparklike.com



5

Preventing Scratching & Edge Damage


Outline:

- 1. Types of damage
- 2. Where it occurs
- 3. Diagnosis & Quality Expectations
- 4. Precautions / Summary



Types of Damage

Scratches Edge damage



NGA

7

Where does it occur?

Everywhere there is impact:


- Glass to Glass
- Glass to Metal







Storage






NGA

9

Cutting & Sorting







NGA





Washer Loading








13










- 1. Work upstream
- 2. Measure the repeat
- 3. Parallel Scratches
- 4. Circular Scratches
- 5. Cloudy Scratches





Your Quality Policy

- 1. Define Viewing Area
- 2. Define Viewing Distance
- 3. Determine Background
- 4. Review Warranty



NGA

Precautions

- 1. Impact
- 2. Orientation
- 3. Clean / Vacuum
- 4. Train
- 5. Field Failure Analysis





19

Thirsty Thursday

December 12, 2019

Mike Burk

North America Technical Representative Sparklike Mike.Burk@sparklike.com

